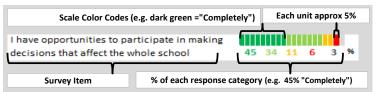
MY VOICE, MY SCHOOL Parent/Guardian Survey 2014 Report

HOW TO READ THIS REPORT



MEASURE SCORES

- Scores are calculated by aggregating the response items in that measure, giving more weight to those reponse items that are harder to agree with.
- · Because schools are compared to other schools in the district, performance may be labeled "weak" despite having a majority of positive responses to individual items.

SCORE SCALE 80-100 VERY STRONG STRONG NEUTRAL WFAK

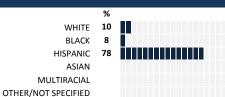
0-19 VERY WEAK

RESPONSE RATE

My School's Response Rate 53%

- Results not reported for schools with a response rate less than 30%
- Results not reported for subgroups of less than 10; however, subgroup responses are included in school's aggregate ("All") results.
- · Response rate estimated by dividing the school's April 2014 enrollment by total number of children parents report having at the school.

SURVEYED PARENT RACE



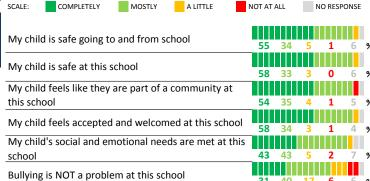
SCHOOL RECOMMENDATION

My School's Average Score

8.3

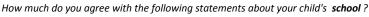
SCHOOL SAFETY

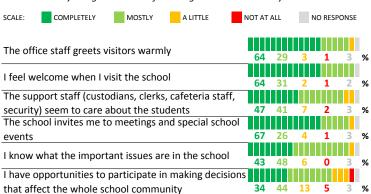
How much do you agree with the following statements about your child's school?



SCHOOL COMMUNITY

My School's Score	50	NEUTRAL
-------------------	----	---------

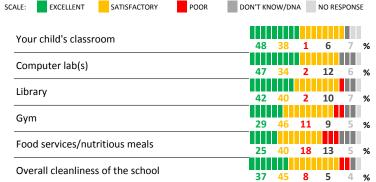




QUALITY OF FACILITIES

My School's Score	29	WEAK
-------------------	----	------

How would you rate the quality of the following facilities at your school?



PARENT-TEACHER PARTNERSHIP

My School's Score	43	NEUTRAL
-------------------	----	---------

iviy School's Score	13		NEUIK	AL	
How much do you agree with the following statements about your child's					
teacher?					
SCALE: COMPLETELY MOSTLY A LITTLE	NOT AT	ALL	NO RES	PONSE	
The teacher(s) respects me					
	81	14	1 1	3	%
The teacher(s) does his or her best to help my child					
learn	72	23	2 1	2	%
The teacher(s) always has my child's best interest in					
mind	64	30	1 2	3	%
I am comfortable sharing my concerns with this					
teacher(s)	69	24	2 1	3	%
My child can learn a lot from this teacher(s)					
	68	25	3 1	3	%
My child will be more successful as an adult because					
of this teacher(s)	59	33	4 2	2	%
The teacher(s) let me know what they are working					
on in class	61	29	6 2	2	%
The teacher(s) contacts me personally to discuss my					
child (strengths, weaknesses)	49	34	6 8	3	%
The teacher(s) provides suggestions for how to					
support my child in school	63	26	4 4	3	%

ADDITIONAL ITEMS

COMPLETELY

How much do you agree with the following statements?

ΝΟΤ ΔΤ ΔΙΙ

MOSTLY A LITTLE

	SCALE. COMPLETELY WIOSTLY A LITTLE	NOT AT ALL NO RESPONSE	
,			
I'm happy with my child's summer learning			
,	opportunities.	47 33 12 3 5 %	
I feel like grading practices in this school are fair			
Treer like grading practices in this school are fail		49 42 5 1 4 %	
The children at this school respect the school staff			
,	The children at this school respect the school stan	47 46 2 1 4 %	
	School ID - 610352 Network - Network 10		



NO DECDONICE